## GEFRAN

# R-A/D8

#### MODULE WITH 8 ANALOG INPUTS



### Main features

- 8 analog inputs configurable via software
- 16 bit resolution
- Intercepts
- · Configuration of inputs via software
- On board power supply for transducers
- Diagnostics LEDs for power supplies and alarm
- Removable connector supplied
- In Conformity with UL508

## Main applications

- Plastics extrusion line and injection presses
- · Weighing systems
- Synthetic fiber polymerization and production plants
- Filling machines
- Food processing plants

#### **PROFILE**

The R-A/D8 module has 8 optically isolated analog inputs at 16 bit ±10V and can be used to send reference signals to drives, servocontrols, solid state power units with linear input, or to retransmit variables to recording devices, other units, etc. Maximum current for each output is 20 mA.

The outputs have electronic protection against short-circuit and overload, and a feedback circuit for diagnostics of channel operation and direct reading of the output via software with 8 bit resolution.

The module is installed on the R-BUS(x), from which it receives its power supply.

#### TECHNICAL DATA

- 8 analog inputs with 16 bit A/D conversion
- Sample time <100µsec for all channels
- Digital Filter
- Power supply: via R-BUS(x) 3.3V backplane

#### Inputs for:

- Potentiometer min.  $2k\Omega$
- Differential 0...100mV, 0...30mV for strain gauge
- Linear 0...10V, ±10V, 0...2V
- Linear 0...20mA, 4...20mA

#### Input impedance for:

- Potentiometer >  $1M\Omega$
- Linear 0...10V,  $\pm$ 10V e 0...2V > 1M $\Omega$
- Strain gauge 0...30mV, 0...100mV > 1M $\Omega$
- Linear 0/4...20mA =  $100\Omega$

Accuracy of inputs better than 0,2%

# Power supply for transducers and potentiometers

24Vdc ± 25% 500mA max external (fed to front terminals)

Power supply is internally distributed to the various channels:

- 10V for strain-gauge max 150mA
- 24V amplified sensors max. 500mA Input isolation: > 2,0kV

Over-voltage on inputs for 1 ms maximum: max. 1kV

#### **Diagnostics**

- Yellow LED presence external 24V power supplies
- Yellow LED presence power supply for transducers
- Green RUN LED with double function:
- Low frequency: work with parameters of default
- High frequency: work with parameters sets from master
- Red LED Interrupt on
- Red Fail LED module error

#### MECHANICAL DATA

Dimensions: 92x90x25.4 mm

Weight: 120 g. max

Attachment: snaps onto R-BUS(x)

Protection level IP20

36 pin front panel connector with springmounted lock

**AMBIENT CONDITIONS** 

Working temperature: 0...50°C Storage temperature: -20...70°C Humidity: max. 90% Rh not

condensing

#### **CONFIGURABILITY OF INPUTS**

	Potentiometer 10V power supply on board	Voltage 010V	Voltage -10+10V	Voltage 02V	Current 0/420mA	Amplified sensor	Strain-gauge
CH1	X	Χ				X	X
CH2	X	Χ				Χ	X
CH3	X	Χ	X			Χ	
CH4	X	Χ	Х			Χ	
CH5	X	Χ		Χ	Х	Χ	
CH6	X	Χ		Χ	Х	Χ	
CH7	X	Χ		Χ	Χ	Χ	
CH8	X	Χ		Χ	X	Χ	

#### **INSTALLATION AND CONNECTIONS**

Power supplies: 24Vdc ± 25% 500mA max.: Use unipolar cable 0.5mm<sup>2</sup>. Do not attach lug.

#### Field inputs:

<u>Linear 0-10V ±10V 0-2V 0/4-20mA</u> use 2 pin shielded cable with 0.5 mm max. cross-section. Do not attach lug. Connect shielding directly to the grounding rod and as close as possible to the module.


<u>Potentiometer</u>, use 3 pin shielded cable with 0.5 mm max. cross-section. Do not attach lug. Connect shielding directly to the grounding rod and as close as possible to the module.


<u>Amplified sensors</u>: use 2 or 3 pin shielded cable with 0.5 mm max. cross-section. Do not attach lug. Connect shielding directly to the grounding rod and as close as possible to the module.

<u>Strain-gauge</u>: use 4 or 6 pin shielded cable with 0.5 mm max. cross-section. Do not attach lug. Connect shielding directly to the grounding rod and as close as possible to the module. To calibrate the transducer, use calibration cables outside the module



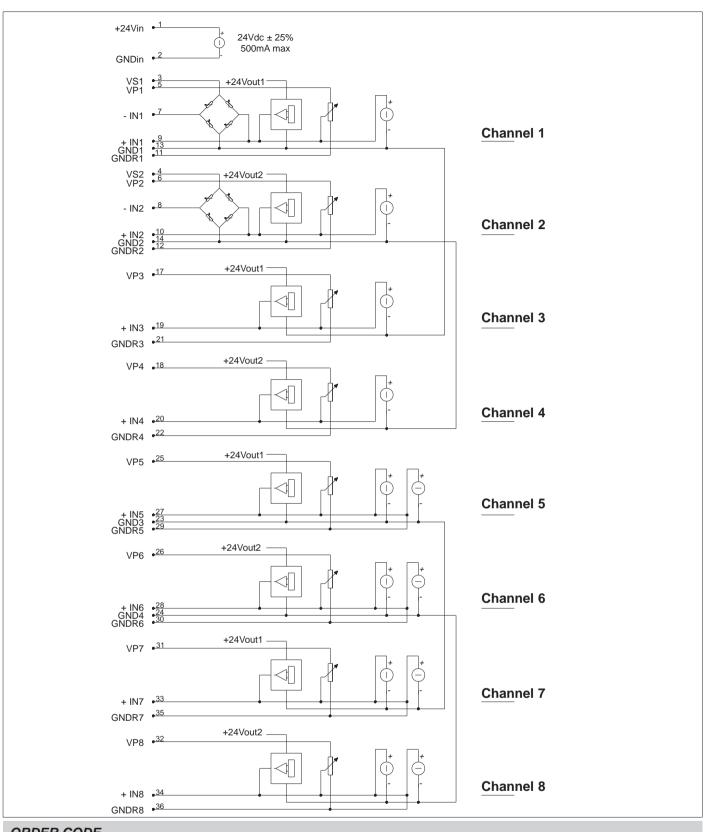
Any shielding must be secured near the module on the shielding rod (see appendix) or directly on the plate.





Vp = Supply for potentiometer

Vs = Supply for strain gauge



#### **ORDER CODE**

module code R-A/D8 F027063 Code

GEFRAN spa reserves the right to make aesthetic or functional changes at any time and without notice



Conformity UL508 File no. E198546



The instrument conforms to the European Directives 2004/108/CE and 2006/95/CE with reference to the generic standards:

- EN 61000-6-2 (immunity in industrial environments) - EN 61000-6-3 (emission in residential environments) - EN 61010-1 (safety)

- EN 61161-2 (product standard). The Declaration of conformity is available on GEFRAN web: www.gefran.com