GEFRAN

Nak filled melt pressure transmitters

KN SERIES

Voltage output



The KN Series are for use in high temperature applications where the process temperatures may reach 538°C (1000°F) such as high temperature engineered polymers. The K Series utilizes standard melt pressure principles and construction, but uses a near incompressible NAK (Sodium Potassium) for pressure transmission. The K Series strain sensing technology is bonded foil strain gage.

MAIN FEATURES

- Pressure ranges from:
 0-35 ato 0-1000 bar / 0-500 to 0-150000 psi
- Accuracy: < ±0.25% FSO (H); < ±0.5% FSO (M)
- Hydraulic transmission system for pressure signal guarantees stability at working temperature (NaK). Liquid conforming to RoHS Directive.
 NaK is defined as a safe substance (GRAS).
- Quantity of NaK contained per model: KN0 series (30mm³) [0.00183 in³], KN1, KN2, KN3 (40mm³) [0.00244 in³]
- 1/2-20UNF, M18x1.5 standard threads; other types available on request
- · Autozero function on board / external option
- Stem drift Autocompensation function (SP version)
- Inconel 718 diaphragm with GTP coating for temperatures up to 538°C (1000°F)
- 15-5 PH diaphragm with GTP coating for temperatures up to 400°C (750°F)
- HastelloyC276 diaphragm for temperatures up to 300°C (570°F)
- 17-7 PH corrugated diaphragm with GTP coating for ranges below 100 bar-1500 psi
- Material of stem 17-4PH

GTP (advanced protection)
Coating with high resistance against corrosion, abrasion
and high temperature

AUTOZERO FUNCTION

All signal variations in the absence of pressure can be eliminated by using the Autozero function.

This function is activated by closing a magnetic contact located on the transmitter housing.

he procedure is permitted only with pressure at zero.

AUTO-COMPENSATED INFLUENCE OF MELT TEMPERATURE

Thanks to internal self-compensation, the KSP series transmitter cancels the effect of pressure signal variation caused by variation of Melt temperature. This reduces at the minimum the read error caused by heating of the filling fluid (typical of all sensors built with "filled" technology). The drift values declared in the version with Autocompensation are valid for media temperatures up to 500°C.

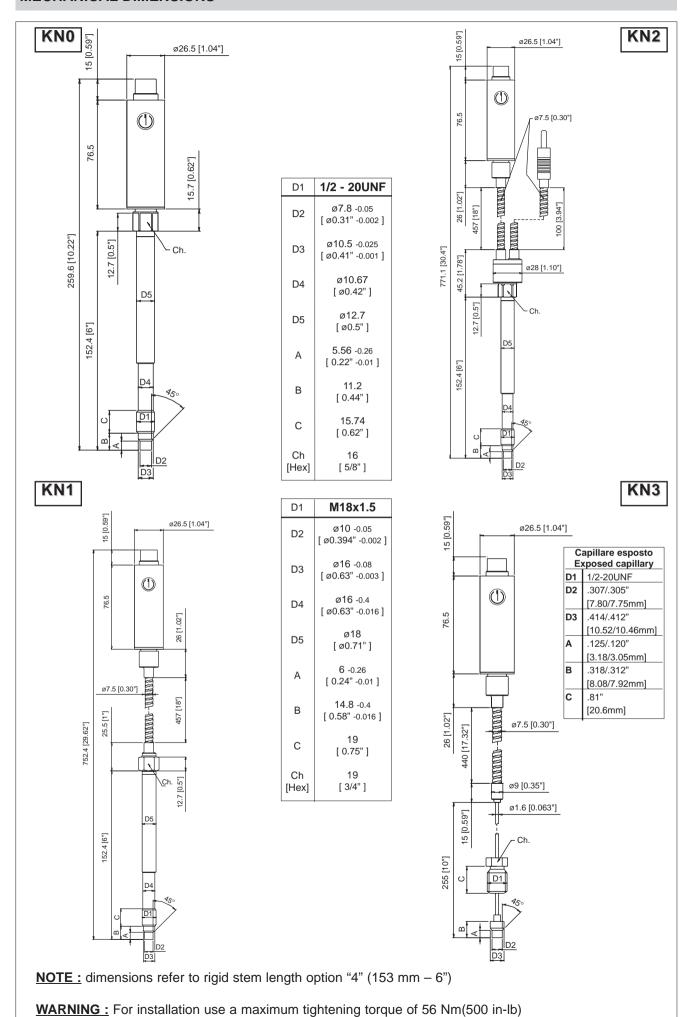
TECHNICAL SPECIFICATIONS

Accuracy (1)	H <±0.25%FSO (1001000 bar) M <±0.5%FSO (351000 bar)		
Resolution	Infinite		
Measurement range	035 to 01000bar 0500 to 015000psi		
Maximum overpressure (without degrading performances)	2 x FS		
Measurement principle	Extensimetric		
Power supply	1530Vdc N, C 1030Vdc B, M		
Maximum current absorption	25mA		
Insulation resistance (at 50Vdc)	>1000 MOhm		
Output signal Full Scale (FSO)	5Vdc (M) - 10Vdc (N) 5,1Vdc (B) - 10,1Vdc (C)		
Zero balance (tolerance ± 0.25% FSO)	0Vdc (M, N) 0.1Vdc (B, C)		
Zero signals adjustment (tolerance ± 0.25% FSO)	"Autozero" function		
Span adjustment within ± 5% FSO	See Melt Manual		
Maximum allowed load	1mA		
Response time (1090% FSO)	~ 1ms		
Output noise (RMS 10-400Hz)	< 0.025% FSO		
Calibration signal	80% FSO		
Output short circuit and reverse polarity protection	YES		
Voltage spike protection	> 2KV burst test, according to EN61000-4-4		
CE conformity (89/336 standard)	EMC Emissions EN61000-6-3 EMC Immunity EN61000-6-2 (10V/m)		
Compensated temperature range	0+85°C		
Operating temperature range	-30+105°C		
Storage temperature range	-40+125°C		
Thermal drift in compesated range: Zero / Calibration / Sensibility	< 0.02% FSO/°C		
Diaphragm maximum temperature	538°C/1000°F		
Zero drift (zero)	< 3,5bar/100°C / < 28 psi/100°F		
Zero drift temperature for Autocompensated version (SP) within the temperature range 20°C-500°C inclusive the drift temperature of the housing	< 0.005 bar/°C 100 ≤ p < 500 bar 0.0022 %FS/°C p ≥ 500 bar		
Thermocouple (model KN2)	STD: type "J" (isolated junction)		
Protection degree (with 6-pole female connector)	IP65		

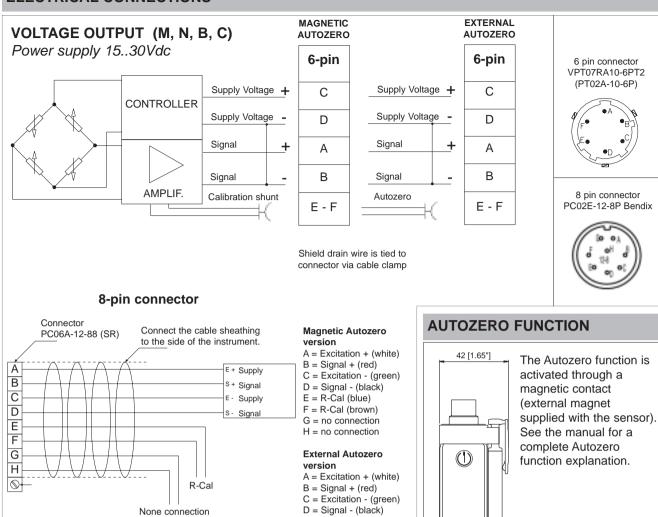
FSO = Full Scale Output

(1) BFSL method (Best Fit Straight Line): includes combined effects of Non-Linearity, Hysteresis and Repeatability.

MECHANICAL DIMENSIONS



ELECTRICAL CONNECTIONS




ACCESSORIES

Connectors	0011000	Cable color code	
6-pin female connector (IP65 protection degree)	CON300	Conn.	Wire
8-pin female connector	CON307	A	Red
Extension cables		В	Black
Extension cables	C08WLS	С	White
6-pin connector with 8m (25ft) cable	C15WLS	D	Green
6-pin connector with 15m (50ft) cable		E	Blue
6-pin connector with 25m (75ft) cable	C25WLS	F	Orange
6-pin connector with 30m (100ft) cable	C30WLS	'	Orango
8-pin connector with 15m (50ft) cable	E15WLS		
8-pin connector with 25m (75ft) cable	E25WLS		
8-pin connector with 30m (100ft) cable Other lengths	E30WLS on request		
Accessories			
Mounting bracket	SF18		
Dummy plug for 1/2-20UNF	SC12		
Dummy plug for M18x1.5	SC18		
Drill kit for 1/2-20UNF	KF12		
Drill kit for M18x1.5	KF18		
Cleaning kit for 1/2-20UNF	CT12		
Cleaning kit for M18x1.5	CT18		
Fixing pen clip	PKIT309		
Autozero pen	PKIT312		
Thermocouple for KN2 model			
Type "J" (153mm - 6" rigid stem)	TTER 601		

E = Autozero (blue)
F = Autozero (brown)
G = no connection
H = no connection

ORDER CODE



KN2-6-M-B07C-1-4-D-I-000

Melt pressure transducer with type "J" thermocouple, 0..10Vdc output, 6-pin connector, 1/2-20UNF thread, 700 bar pressure range, 0.5% accuracy class, 153 mm (6") rigid stem, 457mm (18") flexible stem, Inconel 718 diaphragm.

KSPM0-6-M-P03M-1-4-0-I-000

Melt pressure transducer autocompensated version, rigid stem, 0..5Vdc output, 6-pin connector, 1/2-20UNF thread, 3000 psi pressure range, 0.5% accuracy class, 153 mm (6") rigid stem Inconel 718 diaphragm.



The Melt pressure transmitter/transducer are available with GOST-R certification. The request of this version must be specified on the order.

GEFRAN reserves the right to make any kind of design or functional modification at any moment without prior notice

GEFRAN spa

via Sebina, 74
25050 PROVAGLIO D'ISEO (BS) - ITALIA
tel. 0309888.1 - fax. 0309839063
Internet: http://www.gefran.com
www.gefranonline.com

